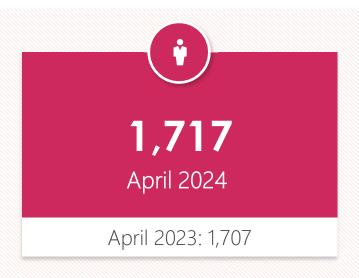
JOB POSTINGS SUMMARY





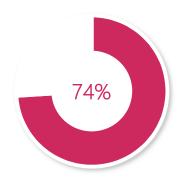




*** * * ***

JOB POSTINGS BY SELECT INDICATORS

April 2024



Industry

The top 5 industries accounted for roughly 75% of all job postings. These industries were Construction; Accommodation & Food Services; Administrative & Support Services; Wholesale & Retail Trade; and Financial & Insurance Services.





Occupation

The top 10 occupations accounted for over 30% of all job postings. These occupations included accountants, beauticians, building construction labourers, carpenters, cleaners, cooks, kitchen helpers, motor vehicle mechanics and waiters.



Currency of Salary

1,481 job postings (86% of total) specified the currency of payment in CI\$ while 236 job postings (14% of total) declared the currency of payment in US\$.





MOST ADVERTISED OCCUPATIONS FOR KEY INDUSTRIES

April 2024

Financial and Insurance Activities

Finance Managers (12)

Business Services and Administration Managers (12)

Accountants (9)

Professional, Scientific and Technical Activities*

Accountants (21)

Lawyers (14)

Legal Professionals not elsewhere classified (5)

*Includes legal, accounting, advertising, architectural, engineering, management consultancy, market research, photographic and veterinary companies.

Wholesale and Retail Trade

Motor Vehicle Mechanics and Repairers (23)

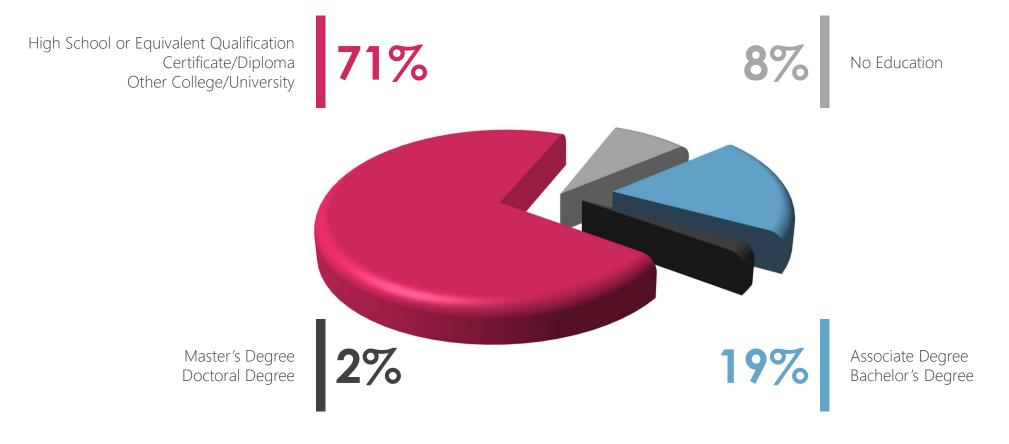
Sales Workers (19)


Shop Sales Assistants (19)



JOB POSTINGS BY REQUIRED EDUCATION

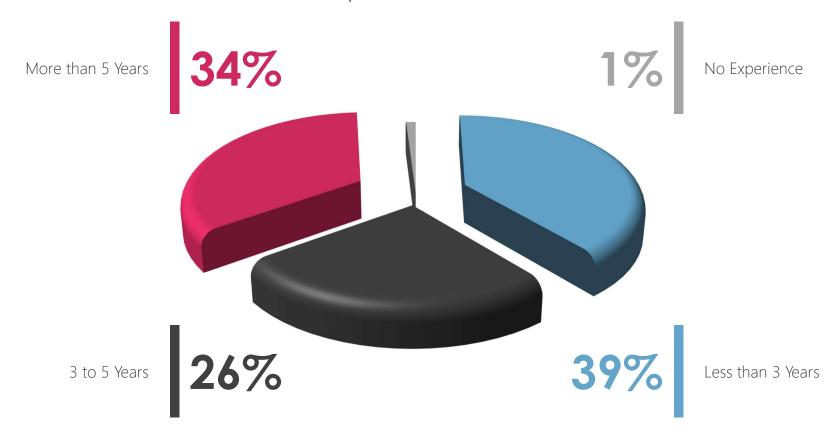
April 2024





JOB POSTINGS BY YEARS OF EXPERIENCE

April 2024



OCCUPATIONS WITH HIGHEST SALARIES

April 2024

1. Generalist Medical Practitioners

3. Dentists

5. Policy and Planning Managers

7. Specialist Medical Practitioners

9. Optometrists and Ophthalmic Opticians

2. Lawyers

4. Managing Directors & Chief Executives

6. Finance Managers

8. Business Services and Administration Managers

10. Glaziers



JOB POSTINGS BY REQUIRED EDUCATION AND AVERAGE ANNUAL SALARY (CI\$)

April 2024

