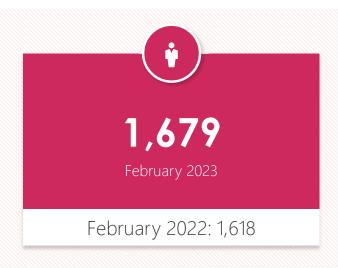
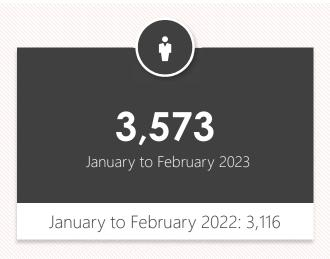
JOB POSTINGS SUMMARY









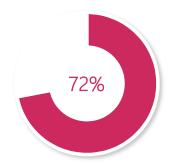


 \bullet \bullet \bullet

LABOUR DEMAND

JOB POSTINGS BY SELECT INDICATORS

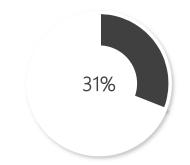
February 2023



Industry

The top 5 industries accounted for over 70% of all job postings. These industries were Construction; Administrative & Support Services; Accommodation & Food Services; Wholesale & Retail Trade; and Other Service Activities.





Occupation

The top 10 occupations accounted for over 30% of all job postings. These occupations included accountants, beauticians, building construction labourers, carpenters, cleaners, cooks, kitchen helpers, motor vehicle mechanics, and waiters.



Currency of Salary

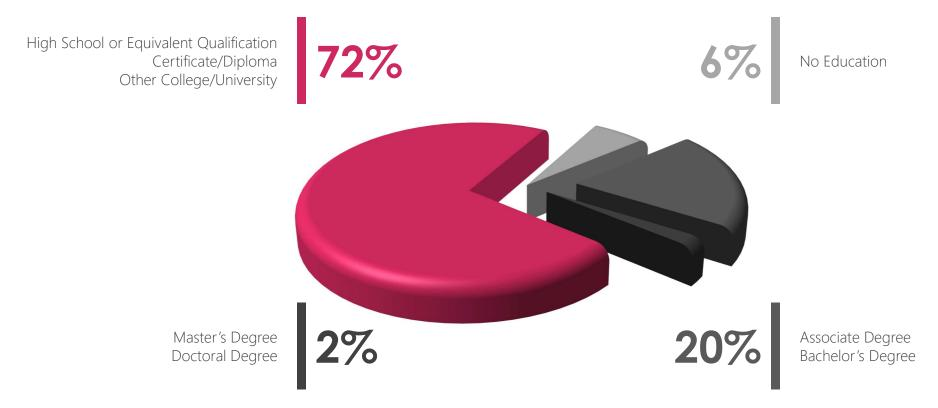
1,446 job postings (86% of total) specified the currency of payment in CI\$ while 233 job postings (14% of total) declared the currency of payment in US\$.





JOB POSTINGS BY REQUIRED EDUCATION

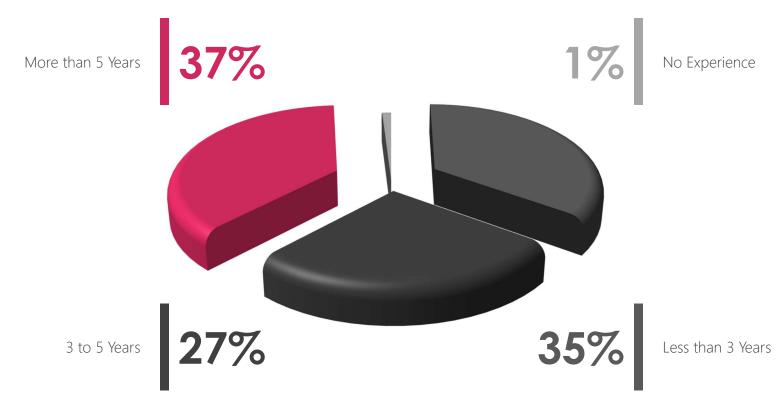
February 2023





JOB POSTINGS BY YEARS OF EXPERIENCE

February 2023





OCCUPATIONS WITH HIGHEST SALARIES

February 2023

1. Lawyers

3. Legal and Related Associate Professionals

5. Research and Development Managers

7. ICT Service Managers

2. Managing Directors and Chief Executives

4. Software and Applications Developers and Analysts

6. Trade Brokers

8. Specialist Medical Practitioners



JOB POSTINGS BY REQUIRED EDUCATION AND SALARY (CI\$)

February 2023

