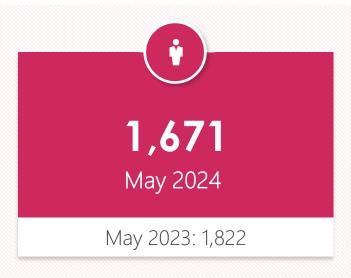
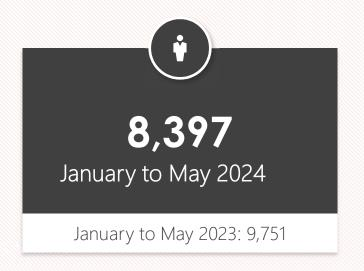
JOB POSTINGS SUMMARY



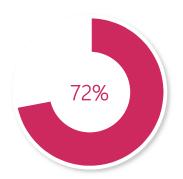






JOB POSTINGS BY SELECT INDICATORS

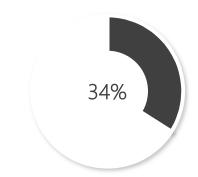
May 2024



Industry

The top 5 industries accounted for over 70% of all job postings. These industries were Construction; Accommodation & Food Services; Administrative & Support Services; Wholesale & Retail Trade; and Other Services.





Occupation

The top 10 occupations accounted for roughly 35% of all job postings. These occupations included beauticians, construction labourers, business services managers, carpenters, cleaners, cooks, kitchen helpers, masons, sales assistants and waiters.



Currency of Salary

1,415 job postings (85% of total) specified the currency of payment in CI\$ while 256 job postings (15% of total) declared the currency of payment in US\$.





MOST ADVERTISED OCCUPATIONS FOR KEY INDUSTRIES

May 2024

Financial and Insurance Activities

Business Services and Administration Managers (15)

Finance Managers (10)

Accountants (7_.

Professional, Scientific and Technical Activities*

Lawyers (14)

Accountants (12)

Business Services and Administration Managers (6)

*Includes legal, accounting, advertising, architectural, engineering, management consultancy, market research, photographic and veterinary companies.

Wholesale and Retail Trade

Shop Sales Assistants (19)

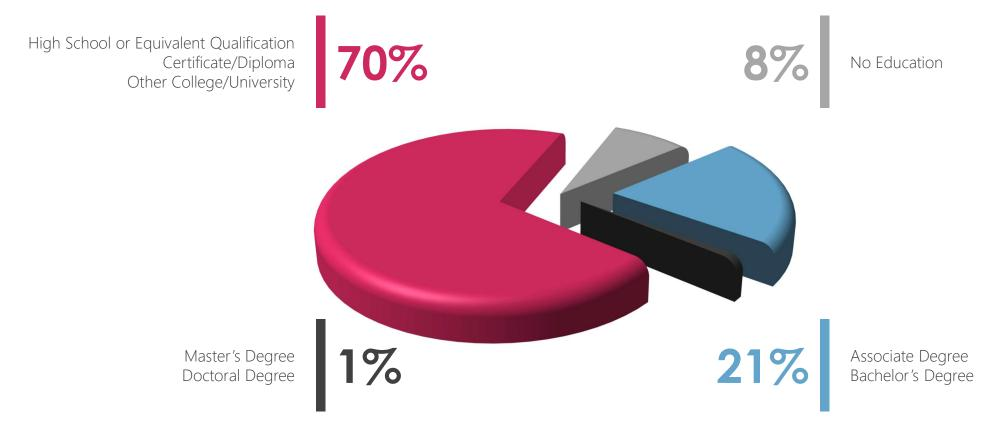
Motor Vehicle Mechanics and Repairers (13)

Vehicle Cleaners (10)



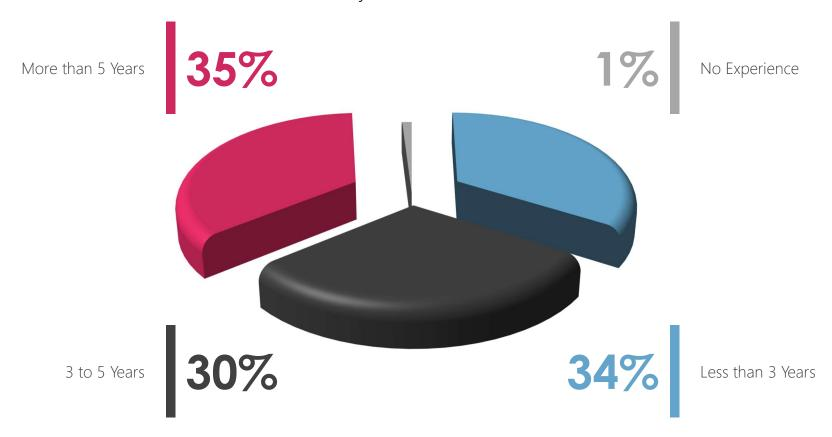
JOB POSTINGS BY REQUIRED EDUCATION

May 2024



JOB POSTINGS BY YEARS OF EXPERIENCE

May 2024



OCCUPATIONS WITH HIGHEST SALARIES

May 2024

1. Managing Directors & Chief Executives

3. Specialist Medical Practitioners

5. Mathematicians, Actuaries and Statisticians

7. ICT Service Managers

9. Financial and Insurance Services Branch Managers

2. Lawyers

4. Generalist Medical Practitioners

6. Trade Brokers

8. Software Developers

10. Optometrists and Ophthalmic Opticians



JOB POSTINGS BY REQUIRED EDUCATION (CI\$)

May 2024

